Technical Data

Metal Switches

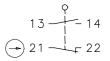


Series GC

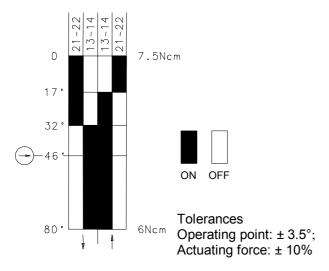
Description GC-SU1Z AHT

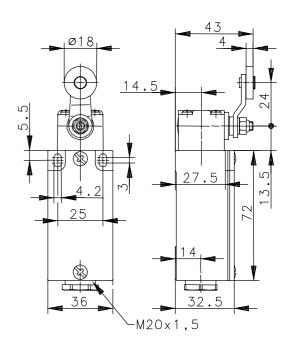
Article number 6121185616

Operating symbol



Operating diagram





Electrical data		
Rated insulation voltage	Ui	400 VAC
Conv. thermal current	I_{the}	10A
Rated operational voltage	U_e	240V
Utilization category		AC-15, A300, U _e /I _e 240V/3A
Direct opening action	\odot	according to IEC/EN 60947-5-1, Annex K
Short-circuit protective device		Fuse 2A gL/gG
Protection class		I

This document will not become the contractual basis; the details included herein do not constitute any descriptions of expected conditions, so that warranties/claims for defects on account of possible variations of the actual qualities from the qualities described herein are explicitly excluded. All rights reserved. Specifications subject to change without notice!

Date of issue: 29.04.2005 / Page 1 of 2 Document: 6121185616_en / : 1 / Last update: 2321-05

Technical Data

Metal Switches



Mechanical data	
Enclosure	Die-cast aluminium
Cover	plate aluminium
Actuator	Lever arm housing (Zn-DG), roller (Ni)
Ambient air temperature	-35°C +80°C
Contact type	1 NC, 1 NO (Zb)
Mechanical life	10 ⁷ operating cycles
Switching frequency	≤ 100 / min.
Assembly	2 x M4
Connection	4 screw terminals (M3.5)
Conductor cross-sections	Solid: 0.5 1.5mm ²
	Litz wire with ferrules: 0.5 1.5mm ²
Cable entrance	cable gland (M20x1.5)
Weight	≈ 0,2 kg
Installation position	Operator definable
Protection type	IP65 acc. to IEC/EN 60529

Actuation

By loosening the 4 screws the actuation assembly can be rotated in 90 degree increments such that 4 actuation directions are possible. The actuation assembly is to be again fastened to the housing using the 4 screws.

Standards	VDE 0660 T100, DIN EN 60947-1, IEC 60947-1
	VDE 0660 T200, DIN EN 60947-5-1, IEC 60947-5-1
EU Conformity	C€
Approvals	
	CSA
	UL

Notes

The specified protection classification (IP code) applies only when the cover is closed and the appropriate cable is used, in accordance with the clamping range of the above mentioned cable gland.

This document will not become the contractual basis; the details included herein do not constitute any descriptions of expected conditions, so that warranties/claims for defects on account of possible variations of the actual qualities from the qualities described herein are explicitly excluded. All rights reserved. Specifications subject to change without notice!

Date of issue: 29.04.2005 / Page 2 of 2 Document: 6121185616_en / : 1 / Last update: 2321-05