

DATASHEET: LP412405



■ INPUT

Input rated voltage (2 x Vac)	115 – 230 Vac
Rated voltage range (115/230)	90 – 135 Vac / 180 – 264 Vac
Frequency	47 – 63Hz ± 6%
Input current (115Vac – 230Vac)	1,8 - 0,9A
Inrush current (Vn – In)	≤ 11A ≤ 5msec.
Internal fuse	T 4A
External fuse (recommended)	10A (MCB curve B)

OUTPUT

Output voltage (Vn) (factory setting)	24 Vdc
Adjustment range (Vadj)	22 – 27 Vdc
Start up with capacity load (max.)	≤ 50.000µF
Continuous current at 24V < 40°C	5 A (permanent)
Continuous current at 24V < 50°C	4,5 A (permanent)
Continuous current at 24V < 60°C	4 A (Permanent)
Max. current	In @60°C x (1,8-2,2)
Residual ripple	≤ 80m Vpp
Efficiency	≥ 91%
Holdup time	typ. 20msec.
Over temperature protection	YES. Shut down and automatic restart
Overload protection	YES
Over voltage protection	YES
Short-circuit protection	1° Hiccup Mode, 2° Fold Back, 3° Restard After Main
Parallel connection	YES

CLIMATIC DATA

Ambient temperature (operation)	-25 - +70°C (>60°derating 2,5%°C)
Ambient temperature (storage)	-40 - +85°C
Humidity; no moisture condensation	95% to 25°C

SCHRACK TECHNIK GMBH PAGE 1/2





■ GENERAL DATA

Isolation Voltage (Input/Output)	3000Vac	
Isolation Voltage (Input / PE)	1605Vac	
Isolation voltage (Output/PE)	500Vac	
Electrical safety	EN60950 / EN50178 / IEC60950 / SELV EN60950-1 / PELV EN 60204-1	
EMC Standards	Immunity: EN61000-4-2, EN61000-4-3, EN61000-4-4, EN61000-4-5, EN61000-4-6, EN6100	
	Emission: EN61000-6-4	
Standards confirmity	EN60204-1 (safety of electrical equipment machines)	
Degree of protection	IP 20	
Protection class	I with PE connected	
Reliability: MTBF IEC61709	>500.000h	
Auxiliary contact	Max. DC1: 30Vdc 1A; AC1: 60Vac 1A (min. 1mA at 5Vdc) [EN60947.4.1]	
dimension (w-h-d)	55 x 110 x 105	
weight	~0,5 kg	

acc. to EMC 89/336/EEC and EMC 93/68/EEC

low voltage directive 2006/95





Device does not start automatically. LED "DC":Switch off when is in overload range.



- MANUAL RESET

Device starts automatically. LED "DC":Switch off when is in overload

Should be used if you have special loads (e.g. capacity)



■ MANUAL RESET

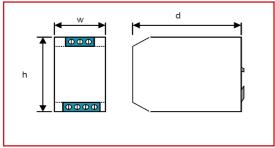
- HICCUP MODE - FOLD - BACK

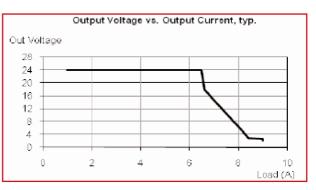
Device starts automatically.

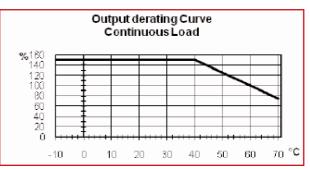
LED "DC": Blink when is in overload

The device tries to start again after a short time, if it is a failure on the primary side.

DIMENSIONS







SCHRACK TECHNIK GMBH **PAGE 2/2**